

## **Old Trafford Sports Barn Consultation: Interim report**

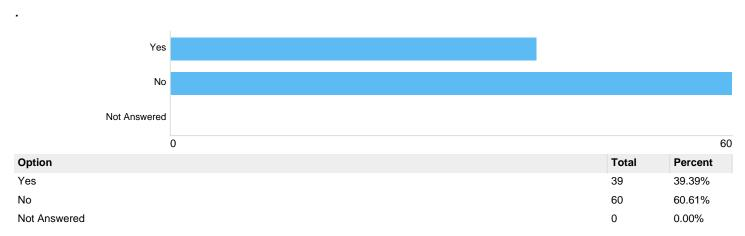
This report was created on Monday 12 September 2022 at 15:51 and includes 99 responses.

The activity had not yet closed when this report was generated. As such, this report may not accurately reflect the final distribution of responses, and should be treated as interim only.

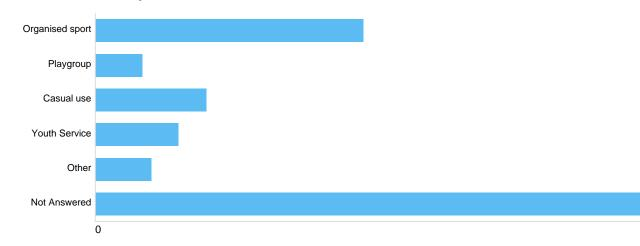
## Contents

Question 1: Do you currently use Old Trafford Sports Barn?	1
	1
If you answered Yes to Q1. What do you use OTSB for?	1
Please state:	2
Please select from below options	2
Question 2: What would encourage you to use OTSB more? Please select from below options	2
Please select from below options	2
Other, Please specify	3
Question 3: What activities and services would you like to be able to access at OTSB?	3
	3
Question 4: How can we ensure the local community is engaged and involved in the future of OTSB?	3
State	3
Question 5: How important is the cost of activities at OTSB to you?	3
Please select from below options	3
5b. If you answered very important/important in 5a. What would you be willing to pay per session?	3
5c. Is there anything else you like to share about this process and OTSB?	4

## Question 1: Do you currently use Old Trafford Sports Barn?



#### If you answered Yes to Q1. What do you use OTSB for?



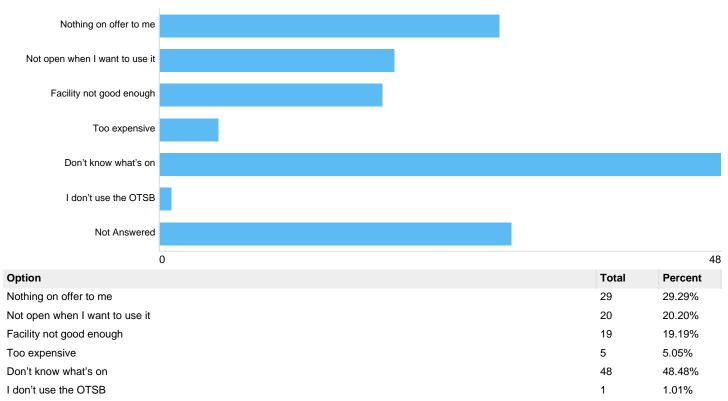
61

Organised sport     29     29.29%       Playgroup     5     5.05%       Casual use     12     12.12%       Youth Service     9     9.09%	Option	Total	Percent
Casual use 12 12.12%	Organised sport	29	29.29%
	Playgroup	5	5.05%
Vouth Service 9 0.00%	Casual use	12	12.12%
	Youth Service	9	9.09%
Other 6 6.06%	Other	6	6.06%
Not Answered 61 61.62%	Not Answered	61	61.62%

#### Please state:

There were **19** responses to this part of the question.

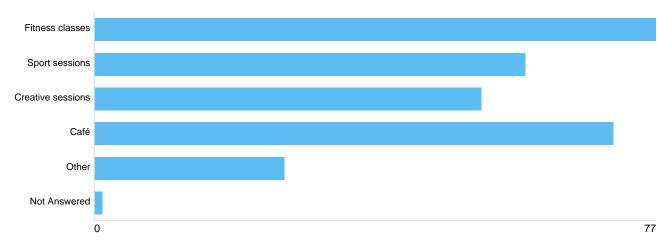
### Please select from below options



Not Answered

## Question 2: What would encourage you to use OTSB more? Please select from below options

#### Please select from below options



30

30.30%

Fitness classes 77 77.78%   Sport sessions 59 59.60%   Creative sessions 53 53.54%   Café 71 71.72%   Other 26 26.26%   Not Answered 1 1.01%	Option	Total	Percent
Creative sessions     53     53.54%       Café     71     71.72%       Other     26     26.26%	Fitness classes	77	77.78%
Café     71     71.72%       Other     26     26.26%	Sport sessions	59	59.60%
Other 26 26.26%	Creative sessions	53	53.54%
	Café	71	71.72%
Not Answered 1 1.01%	Other	26	26.26%
	Not Answered	1	1.01%

#### Other, Please specify

There were **52** responses to this part of the question.

## Question 3: What activities and services would you like to be able to access at OTSB?

There were 99 responses to this part of the question.

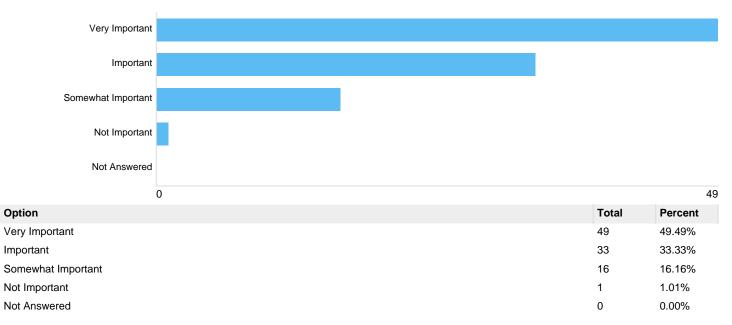
#### Question 4: How can we ensure the local community is engaged and involved in the future of OTSB?

#### State

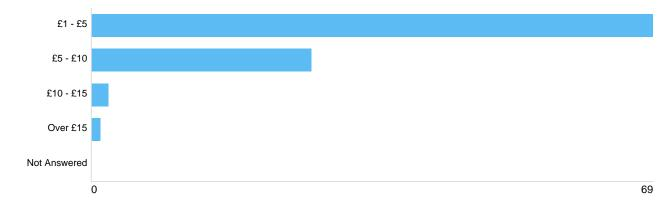
There were 99 responses to this part of the question.

### Question 5: How important is the cost of activities at OTSB to you?

#### Please select from below options



5b. If you answered very important/important in 5a. What would you be willing to pay per session?



Option	Total	Percent
£1 - £5	69	69.70%
£5 - £10	27	27.27%
£10 - £15	2	2.02%
Over £15	1	1.01%
Not Answered	0	0.00%

# 5c. Is there anything else you like to share about this process and OTSB?

There were 99 responses to this part of the question.